## DATA SHEET. Model: LL-230P.

Self-contained emergency luminaire with nonmaintained functioning of the L Led Series.





### **Description**

Self-contained emergency luminaire for surface mounting, recessed mounting by means of a recessing frame, flush mounting by means of a flushing box or watertight mounting through a watertight box. Illumination through LED strip with transparent, soft opal (-8%) or strong opal (-30%) internal diffuser. Timeless and resistant design with transparent, soft opal (-8%) or strong opal (-30%) external diffuser.

### **Technical characteristics**

Lamp in emergency 40 x LED White 5,700 K Lamp in maintained 40 x LED White 5,700 K

Flux in emergency Flux in maintained 183 lm Charge indicator LED 1 x LED green

Autonomy 1 h

Supply voltage

Operation temperature 5.1 W Mains power P Mains power NP

**Battery** 

Remote controllable **Protection rating** Electrical insulation

Applicable legislation

235 lm

230 Vac - 50 Hz

0 ÷ 40°C 3.0 W

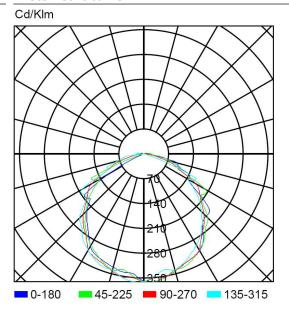
Ni-Cd (HT) 2.4 V – 1.5 Ah

Yes (TL-300) IP42 - IK04 Class II

CE marking (93/68/CEE):

2014/35/EU 2014/30/EU 2011/65/EU

#### **Photometric curve**



DATA SHEET. Model: LL-230P \_ Rev. 01 (February 2024)



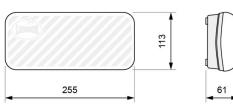




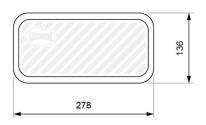


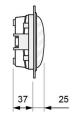
## **Dimensions**

## Surface mounting

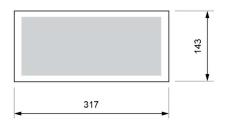


# Recessed mounting (cut: 265 x 120 mm)





Flush mounting (cut: 300 x 127 mm)



Watertight mounting

